

DAILY SPICES REPORT

5 Mar 2024

- JEERA
- DHANIYA
- TURMERIC



Kedia Stocks & Commodities Research Pvt. Ltd.



Research Advisory | White Labelling | Digital Marketing

Daily Spices Update

05 Mar 2024

NCDEX Future Market Update

Commodity	Expiry	Open	High	Low	Close	% Change
TURMERIC	19-Apr-24	16,990.00	17,778.00	16,850.00	17,482.00	3.11
TURMERIC	20-Jun-24	17,660.00	18,070.00	17,660.00	17,906.00	3.46
JEERA	20-Mar-24	25,700.00	26,090.00	25,100.00	25,675.00	1.95
JEERA	19-Apr-24	24,580.00	24,580.00	24,200.00	24,360.00	1.02
DHANIYA	19-Apr-24	8,084.00	8,300.00	8,084.00	8,258.00	2.89
DHANIYA	20-May-24	8,426.00	8,426.00	8,200.00	8,360.00	3.18

Spot Market Update

Commodity Place Price % Chg उंझा 28,153.65 -0.49 Jeera Jeera जोधपुर 29,750.00 -0.83 ਗੀਂਤਕ Dhaniya 7,948.80 -0.02 कोटा 7,972.40 Dhaniya -0.53 Turmeric (Unpolished) निजामाबाद 14,988.45 3.43 Turmeric (Farmer Polished) निजामाबाद 15,585.35 2.77

Currency Market Update

KEDIA ADVISORY

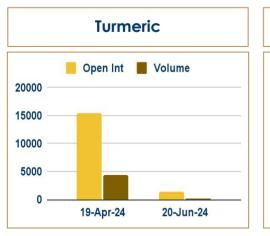
Currency	Country	Rates
USDINR	India	82.92
USDCNY	China	7.20
USDBDT	Bangladesh	109.82
USDHKD	Hongkong	7.82
USDMYR	Malaysia	4.73
USDAED	UAE	3.67
EURUSD	Europe	1.09

Open Interest Snapshot

Commodity	Expiry	% Change	% Oi Change	Oi Status
TURMERIC	19-Apr-24	3.11	2.50	Fresh Buying
TURMERIC	20-Jun-24	3.46	0.70	Fresh Buying
JEERA	20-Mar-24	1.95	-4.41	Short Covering
JEERA	19-Apr-24	1.02	7.81	Fresh Buying
DHANIYA	19-Apr-24	2.89	0.33	Fresh Buying
DHANIYA	20-May-24	3.18	20.09	Fresh Buying

OI & Volume Chart

Dhaniya



Disclaimer: http://bit.ly/2ziDavw

Open Int Volume 25000 20000 15000 5000

19-Apr-24

Jeera Open Int Volume 2500 2000 1500 1000 500 0 20-Mar-24 19-Apr-24

Page No. 2



in @kediaadvisory

0 -



20-May-24

@kediaadvisory



Technical Snapshot



BUY JEERA MAR @ 25500 SL 25200 TGT 26000-26300. NCDEX

Spread Observa	JEERA APR-MAR	-1315.00	
Jeera trac	ding range for the day is 24630	30-26610.	
Jeera gair	ns on low level buying as eme	erging weather risk may affect yield adversely.	
Jeera acro	eage hits a four-year high in tl	the current rabi season	
Stockists a	are showing interest in buying (on recent downfall in prices triggering short covering.	
In Unjha, c	a major spot market, the price	e ended at 28153.65 Rupees dropped by -0.49 percent.	

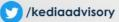
Trading Levels


Commodity	Expiry	Close	R2	R1	PP	S 1	S2
JEERA	20-Mar-24	25,675.00	26610.00	26140.00	25620.00	25150.00	24630.00
JEERA	19-Apr-24	24,360.00	24760.00	24560.00	24380.00	24180.00	24000.00

Disclaimer: http://bit.ly/2ziDavw











Page No. 3

Technical Snapshot



BUY DHANIYA APR @ 8200 SL 8100 TGT 8300-8400. NCDEX

DHANIY

102.00

Observations

Dhaniya trading range for the day is 7998-8430.

A MAY-APR

Dhaniya gains on low level buying amid weather concerns and lower sowing

However, upside seen limited amid huge stocks with farmers and stockists.

In Nov 2023 around 3,058.06 tonnes of dhaniya was exported as against 3,918.54 tonnes in Oct 2023 showing a drop of 21.96%.


In Nov 2023 around 7,320.13 tonnes of dhaniya was imported as against 4,511.95 tonnes in Oct 2023 showing a rise of 62.23%.

Trading Levels

Commodity	Expiry	Close	R2	R1	PP	S 1	S2
DHANIYA	19-Apr-24	8,258.00	8430.00	8344.00	8214.00	8128.00	7998.00
DHANIYA	20-May-24	8,360.00	8554.00	8456.00	8328.00	8230.00	8102.00

Disclaimer: http://bit.ly/2ziDavw





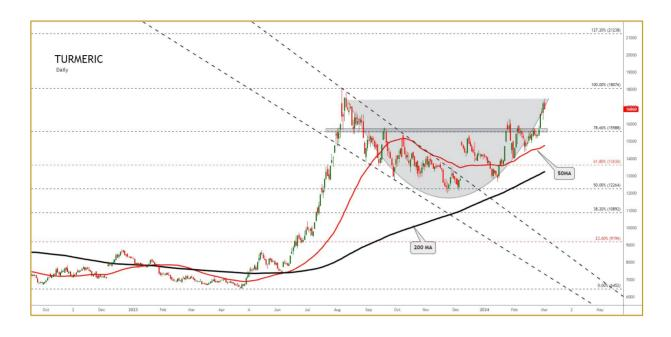




Page No. 4



Technical Snapshot



BUY TURMERIC APR @ 17200 SL 16800 TGT 17600-17900. NCDEX



Trading Levels

Commodity	Expiry	Close	R2	R1	PP	\$1	S2
TURMERIC	19-Apr-24	17,482.00	18298.00	17890.00	17370.00	16962.00	16442.00
TURMERIC	20-Jun-24	17,906.00	18288.00	18096.00	17878.00	17686.00	17468.00

Disclaimer: http://bit.ly/2ziDavw







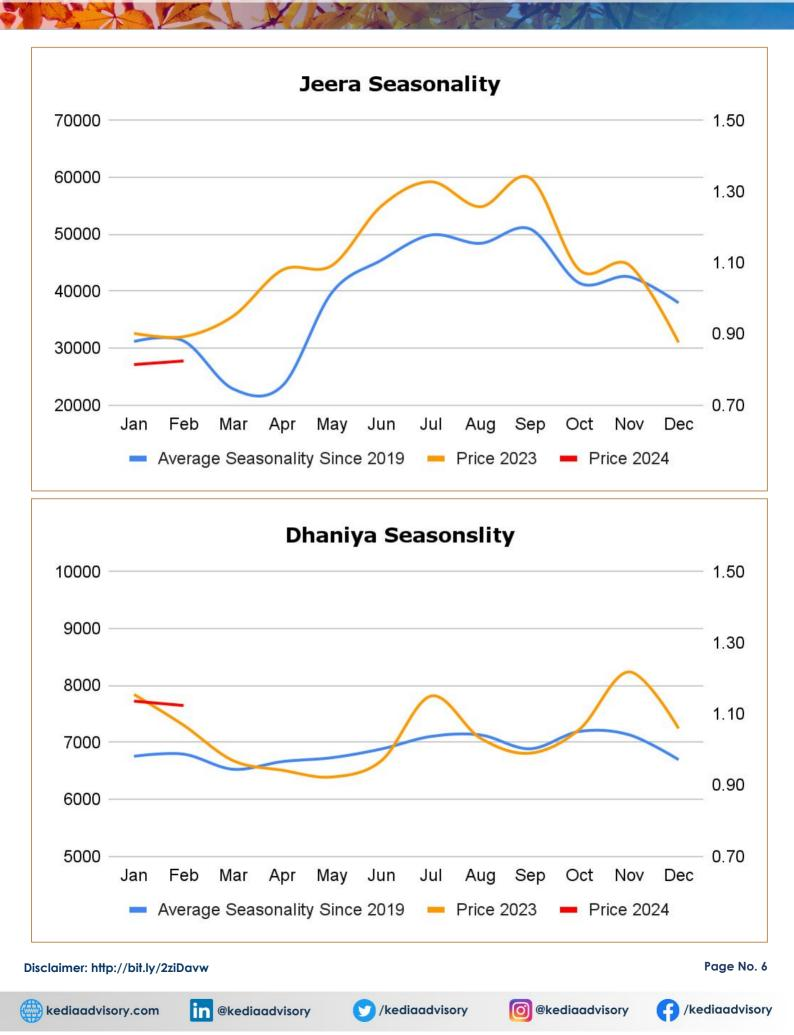


Page No. 5

Seasonality

KEDIA ADVISORY

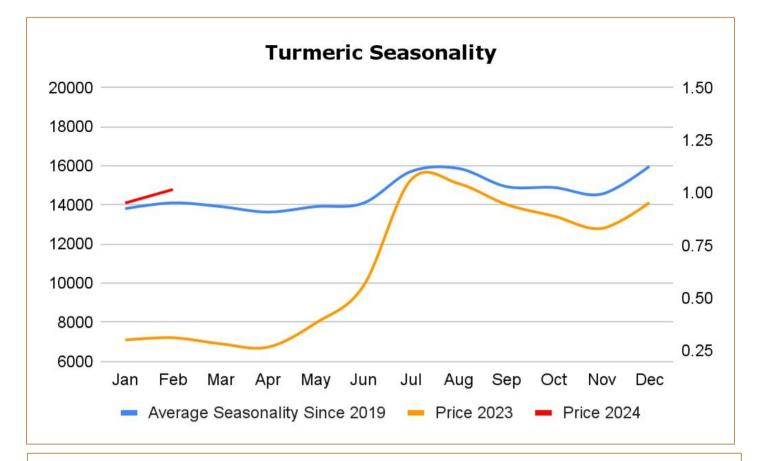
05 Mar 2024



05 Mar 2024

Seasonality

KEDIA ADVISORY



USDINR Seasonality 84.00 -1.30 1.20 83.00 1.10 1.00 82.00 0.90 0.80 81.00 -0.70 Mar Apr May Jun Jul Aug Sep Oct Nov Dec Feb Jan - Average Seasonality Since 2019 - Price 2023 - Price 2024

in @kediaadvisory



This Report is prepared and distributed by Kedia Stocks & Commodities Research Pvt Ltd. Our SEBI REGISTRATION NUMBER - INH000006156. for information purposes only. The recommendations, if any, made herein are expressions of views and/or opinions and should not be deemed or construed to be neither advice for the purpose of purchase or sale through KSCRPL nor any solicitation or offering of any investment /trading opportunity. These information/opinions/ views are not meant to serve as a professional investment guide for the readers. No action is solicited based upon the information provided herein. Recipients of this Report should rely on information/data arising out of their own investigations. Readers are advised to seek independent professional advice and arrive at an informed trading/investment decision before executing any trades or making any investments. This Report has been prepared on the basis of publicly available information, internally developed data and other sources believed by KSCRPL to be reliable. KSCRPL or its directors, employees, affiliates or representatives do not assume any responsibility for or warrant the accuracy, completeness, adequacy and reliability of such information/opinions/ views. While due care has been taken to ensure that the disclosures and opinions given are fair and reasonable, none of the directors, employees, affiliates or representatives of KSCRPL shall be liable for any direct, indirect, special, incidental, consequential, punitive or exemplary damages, including lost profits arising in any way whatsoever from the information/opinions/views contained in this Report. The possession, circulation and/or distribution of this Report may be restricted or regulated in certain jurisdictions by appropriate laws. No action has been or will be taken by KSCRPL in any jurisdiction (other than India), where any action for such purpose (s) is required. Accordingly, this Report shall not be possessed, circulated and/ or distributed in any such country or jurisdiction unless such action is in compliance with all applicable laws and regulations of such country or jurisdiction. KSCRPL requires such a recipient to inform himself about and to observe any restrictions at his own expense, without any liability to KSCRPL. Any dispute arising out of this Report shall be subject to the exclusive jurisdiction of the Courts in India.

DISCLAIMER

201 Int 11 11 11

KEDIA ADVISORY

KEDIA STOCKS & COMMODITIES RESEARCH PVT LTD

Mumbai, India SEBI REGISTRATION NUMBER - INH000006156 For more details, please contact: +91 93234 06035 / 96195 51022 Email: info@kediaadvisory.com

Regd.Off.: 1, 2, 3 & 4, 1st Floor, Tulip Bldg, Flower Valley Complex, Khadakpada Circle, Kalyan-(W), Mumbai-421301